





METROPOLITAN TRANSPORTATION COMMISSION





SRTS ED ACTIVITIES IN SANTA ROSA – JAN/FEB 24

2 nd Grade Ped Safety Lessons	4 th Grade Bike Basics Lessons		5 th Grade Mapping/Comm unication
Austin Creek 1/10, 1/17	SRFACS 1/9, , 1/16	Sheppard 2/22, 2/29	SRFACS 1/9, 1/16
Burbank 1/23, 1/30	Wright Charter 1/16, 1/23	Austin Creek 2/27, 3/5	Strawberry 1/10
Manzanita 1/24, 1/29	Hidden Valley 2/6, 2/13		
Mark West Elem 1/25, 2/1	Sequoia 2/6, 2/13		
JX Wilson 1/22, 1/30,	Proctor Terrace 2/7, 2/14,		
Cesar Chavez 2/2, 2/9	Strawberry 2/21, 2/28		



WALK & ROLL TO SCHOOL



oin us for hearts month!

ENTER OUR ART CONTEST FOR A CHANCE TO BE FEATURED IN OUR WALK&ROLL CALENDAR & WIN

art supply store gift card











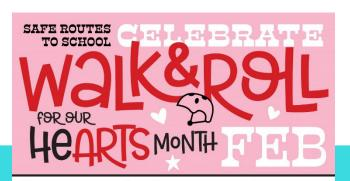
FOR CONTEST FLYER & RULES AND TO ENTER, VISIT

SONOMASAFEROUTES.ORS

CAMINARY RODAR CORAZONES FEBRERO



WEDNESDAY FEB 7th

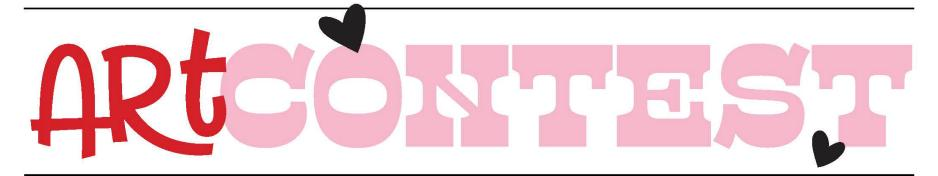


Win a gift card to an

ART SUPPLY

STORE & BE FEATURED IN A CALENDAR! ◀

ROUTES / ALLERGE FOR SCHOOL ARY CHOOL SCHOOL SCHOOL



WAIK & ROLL FOR OUR HEARTS!

Draw a picture demonstrating why you LOVE Walking and/or Rolling. Your picture should illustrate how or why it is fun and/or healthy for our hearts, minds, and bodies.

Winners will win a \$25 gift certificate to a local Art Supply Store!

Winning pictures will ALSO be made into a 2024–28 "I Love Walk & Roll" Wall Calendar!

SUBMIT ART BY FRIDAY, MARCH 1, 2024

(please read contest rules before submitting)

WALK & ROLL FOR OUR HEARTS CONTEST RULES

ELICIPITY All Sonoma County K-8 Students

THEME(S) Illustrate how or why walking and rolling is fun and/or healthy for the hearts, minds, and bodies of kids and/or families in Sonoma County

Optional: You may wish to choose a season for your illustration; Winter, Spring, Summer, or Fall

SUBMISSION REQUIREMENTS

- Artwork must be 8.5x11, and must be landscape orientation
- All mediums welcome; drawing, painting, mixed media, digital illustration, etc. If utilizing mixed media/collage elements, no more than 20% of collage material may be from newspapers, magazines, books, or other material pre-printed with text or designs (such as scrapbook paper)
- Submit a scanned copy in .JPG or .PDF format to saferoutes@bikesonoma.org, OR mail to Safe Routes to School, Sonoma County Bicycle Coalition, PO Box 3088, Santa Rosa CA 95402-3088

- Include your name, school, grade level, and homeroom teacher, and a way to contact you (phone or email)
- · All entries must be received by Friday, March 1, 2024

JUDGING CRITERIA

- · Creativity and originality
- Clarity of art's message in communicating the theme
- · Quality of & effort put into illustration
- Representation of diversity and inclusivity

AWARDS

- \$25 Gift Card to local art supply store
- Selected winning pictures will be featured in 12-month, 2024-25
 Love Walk & Roll Wall Calendar.
- Calendars will be printed and distributed to the winners, principals of winning schools, and to every teacher with a winning student in the challenge.
- If chosen as a winner, Safe Routes to School must be able to contact you, and may need to collect original artwork.

Send any questions to saferoutes@bikesonoma.org.









safe routes To school



senemasafereutes.erg



@sonomacountysaferoutes

CURCURSOPARI

ICAMINARY RODAR POR NUESTROS CORAZONES

Haz un dibujo que demuestre por qué te ENCANTA caminar y/o andar en bici. Tu dibujo debe ilustrar cómo o por qué es divertido y/o saludable para nuestros corazones, nuestras mentes y nuestros cuerpos.

¡Los ganadores recibirán un certificado de regalo por de una tienda local de suministros de arte!

Los dibujos ganadores TAMBIÉN se usarán para hacer un calendario de pared con el tema de "Me encanta caminar y andar en bici" de 2023–2024.

ENVÍA TU OBRA ANTES DEL VIERNES 1 DE MARZO DE 2024

(lee las reglas del concurso antes de enviarla)

REGLAS DEL CONCURSO "CAMINAR Y ANDAR EN BICI POR NUESTROS CORAZONES"

ELEGIPIIDAD Todos los estudiantes de Kinder al 8º del condado de Sonoma TEMA(S) llustrar cómo o por qué caminar y andar en bici es divertido y/o saludable para los corazones, las mentes y los cuerpos de los niños y/o las familias del condado de Sonoma

Opcional: Puedes elegir una estación para tu ilustración: invierno, primavera, verano u otoño.

REQUISITOS DE PRESENTACIÓN La obra debe ser de 8.5x11 pulgadas, y debe ser de orientación

- La obra debe ser de 8.5x11 pulgadas, y debe ser de orientación horizontal
- Todos los medios son bienvenidos: dibujo, pintura, medios mixtos, ilustración digital, etc. Si se utilizan medios mixtos/elementos de collage, no más del 20% del material de collage puede provenir de periódicos, revistas, libros u otro material preimpreso con texto o diseños (como el papel de los álbumes de recortes)
- Envía una copia escaneada en formato .JPG o .PDF a saferoutes@bikesonoma.org, O envíela por correo a Safe Routes to School, Sonoma County Bicycle Coalition, PO Box 3088, Santa Rosa CA 95402-3088
- Incluye tu nombre, escuela, grado escolar y el nombre de tu maestro/a de homeroom, y una manera de ponernos en contacto contigo (teléfono o correo electrónico)

 Todas las obras deben ser recibidas a más tardar el viernes 1 de marzo de 2023.

JUDGING CRITERIA

- Creatividad y originalidad
- La claridad del mensaje en la comunicación del tema de la obra
- Calidad v esfuerzo puesto en la ilustración
- Representación de la diversidad y la inclusión

AWARDS

- Tarjeta de regalo de una tienda local de suministros de arte
- Los dibujos ganadores seleccionados figurarán en el calendario de pared de 12 meses, agosto 2024-25 con el tema de "Me encanta caminar y andar en bici".
- Los calendarios se imprimirán y distribuirán a los ganadores, a los directores de las escuelas ganadoras, y a todos los maestros con un estudiante ganador en el concurso.
- Si eres elegido/a como ganador/a, Rutas Seguras a la Escuela debe poder comunicarse contigo, y puede que tenga que recoger la obra de arte original.

Envía todas tus preguntas a saferoutes@bikesonoma.org.









Safe routes to school



sonomasaferoutes.org

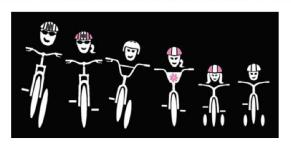


@sonomacountysaferoutes





HOW TO START A BIKE TRAIN



Bike trains are a safe, fun way for kids to rides their bikes to school in groups. Join us (via Zoom) as local bike train leaders share experience and step-by-step advice on how to start and maintain your own successful bike-to-school effort!

Topics include:

- Establishing a meet-up spot
- · Planning your route
- · Keeping it safe
- Spreading the word
- Recruiting volunteers
- Making it fun!



Time: 6:30-7:30 p.m

Sign up: www.tinyurl.com/biketrainwebinar









Bike to School Day

FAMILY BICYCLING LESSONS

IN PERSON, ON-BIKE LESSONS

Learn to Ride a Bike — for Kids

Wednesdays in Santa Rosa

Winter/Spring 2024 Dates:

2/21, 3/20, 4/17, 5/15, 6/12

For rates & registration, visit SantaRosaRec.com













KIDS BIKE ADVENTURE CAMP – JUNE 10th-15th, 2024





SRTS TRAVEL PLANS













About▼

Enrollment & Program Information

Education Programs

Encouragement Programs

Events and Plans

Tools and Resources

Events and Plans

Walk & Roll For Our **HeARTS**

Art Contest Results

Stay Informed

SRTS E-News

Family Bicycling News

Translate This Page

Select Language

School SRTS Travel Plans

A Safe Routes to School "Travel Plan" is a document that captures information and data to support Safe Routes to School programming and projects at a school site. Travel plans include some or all of the following elements:

- Information re: the school site's engagement with the Sonoma County SRTS education/encouragement programming
- Data on how students travel to/from school
- Data on how many students live in the walkable/bikeable distance of school
- Documentation of barriers to active transportation
- Walk Audit/site assessment results
- Other relevant data such as walkability maps, collision data, etc.

The below travel plans are from Sonoma County schools that have either engaged with the Safe Routes to School program in 2023-24, or who relevant data is available for in one or more of the above elements.

Cloverdale:

Jefferson Elementary

Healdsburg/North County:

Healdshurg Flementary (Fitch Mountain Campus)























